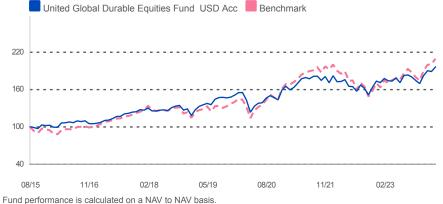
### HII UOB Asset Management

## United Global Durable Equities Fund

### **Investment Objective**

The investment objective of the Fund is to seek total return consisting of capital appreciation and income over the long term by investing primarily in equity and equity related securities of companies listed and traded on stock exchanges globally.

### Fund Performance Since Inception in US Dollar



Benchmark: MSCI AC World Index

Def	Cumulative Performance (%)				Annualised Performance (%)			
Performance By Share Class	1M	3M	6M	1Y	3Y	5Y	10Y	Since Incept
USD Acc								
Fund NAV to NAV	3.80	7.48	8.93	12.66	6.32	8.05		8.15
Fund (Charges applied^)	-1.39	2.11	3.48	7.03	4.52	6.95		7.51
Benchmark	4.29	9.94	11.66	23.15	6.79	10.51		8.98
USD Dist								
Fund NAV to NAV	3.80	7.44	8.94	12.66	6.32	8.06		8.16
Fund (Charges applied^)	-1.39	2.07	3.50	7.03	4.52	6.96		7.51
Benchmark	4.29	9.94	11.66	23.15	6.79	10.51		9.06

Source: Morningstar. Performance as at 29 February 2024, USD basis, with dividends and distributions reinvested, if any. Performance figures for 1 month till 1 year show the % change, while performance figures above 1 year show the average annual compounded returns. Since inception performance under 1 year is not annualised.

^Includes the effect of the current subscription fee that is charged, which an investor might or might not pay.

### **Fund Information**

Fund Size USD 181.81 mil Base Currency SGD

### **Fund Ratings**



as of 29 February 2024

### **Contact Details**

UOB Asset Management Ltd 80 Raffles Place #03-00 UOB Plaza 2 Singapore 048624

#### Hotline

1800 22 22 228(8am to 8pm daily, Singapore time)

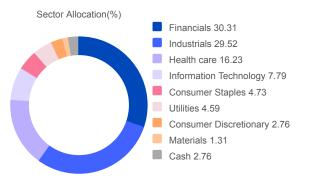
Email uobam@UOBGroup.com

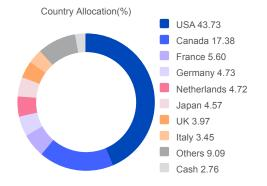
Website uobam.com.sg



# United Global Durable Equities Fund

### **Portfolio Characteristics**





5

1.75

### Top 10 Holdings(%)

INTACT FINANCIAL CORP	6.88	BWX TECHNOLOGIES INC	4.30
CONSTELLATION SOFTWARE INC/CAN	5.44	ARTHUR J GALLAGHER & CO	3.88
BRENNTAG SE	4.73	FINECOBANK BANCA FINECO SPA	3.45
US FOODS HOLDING CORP	4.73	HDFC BANK LTD	3.35
ENGIE SA	4.59	HCA HEALTHCARE INC	3.33

### **Share Class Details**

USD Dist

USD 1,000

Share Class	NAV Price	Bloomberg Ticker	ISIN Code	Inception Date	Subscription mode
USD Acc	USD 1.940	UGDESUA SP	SG999901402	21 Aug 15	Cash
USD Dist	USD 1.242	UGDESUD SP	SG999901403	39 Aug 15	Cash
Share Class	Min. initial investment		bsequent stment	Subscription fee(%)	Annual management fee(%)
USD Acc	USD 1,000	USI	0 500	5	1.75

USD 500

### **Dividends**

Share Class	Expected Frequency	Last Distribution	Annualized Yield(%)	Ex-Div Date
USD Dist	Monthly	0.00550996	5.17	01 Feb 24

### United Global Durable Equities Fund

#### **Important Notice & Disclaimers**

Investors should consider carefully whether to subscribe for units in the base currency of the Fund or for units in various classes which are denominated in their respective currencies. The difference in the performances of the Fund in various currencies, if applicable, is a reflection of fluctuating exchange rates during the relevant period.

A prospectus for the fund(s) (the "Fund(s)") may be obtained from the Manager or any of its appointed distributors. Investors should read the prospectus before deciding whether to subscribe for or purchase units in the Fund(s) ("Units"). All applications for Units must be made on application forms accompanying the prospectus or otherwise as described in the prospectus. **Past performance of the Fund(s) or the Manager and any prediction, projection or forecast on the economy or markets are not necessarily indicative of the future or likely performance of the Fund(s) or the Manager.** Any extraordinary performance may be due to exceptional circumstances which may not be sustainable. The value of Units and any income from the Fund(s) may fall as well as rise. The above information is strictly for general information only and must not be construed as an offer or solicitation to deal in Units, nor a recommendation to invest in any company mentioned herein. Investments in unit trusts are not obligations of, deposits in, or guaranteed or insured by UOB, UOBAM, or any affiliates or distributors. The Fund may use or invest in financial derivative instruments and you should be aware of the risks associated with investments in financial derivative instruments which are described in the Fund's prospectus. An investment in unit trusts is subject to investment risks and foreign exchange risks, including the possible loss of the principal amount invested. Investors may wish to seek advice from a financial adviser before making a commitment to invest in Units. In the event an investor chooses not to seek advice from a financial adviser before making a commitment to invest in Units. In the event an investor chooses not to seek advice from a financial adviser, the investor should consider carefully whether the Fund(s) is/are suitable for him.

MSCI Data are exclusive property of MSCI. MSCI Data are provided "as is", MSCI bears no liability for or in connection with MSCI Data. MSCI full disclaimer at msci.com/notice-and-disclaimer-for-reporting-licenses.

This advertisement has not been reviewed by the Monetary Authority of Singapore.

UOB Asset Management Ltd Company Reg No. 198600120Z