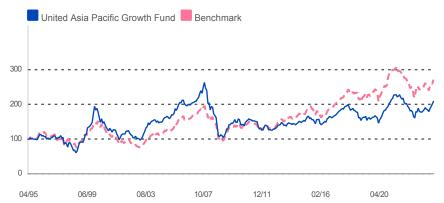


# United Asia Pacific Growth Fund

# **Investment Objective**

To achieve long term capital growth through investing in the securities of corporations in, or corporations listed or traded on stock exchanges in, or corporations which derive a significant proportion of their revenue or profits from or have a significant proportion of their assets in, Asia Pacific.

## **Fund Performance Since Inception in Base Currency**



Fund performance is calculated on a NAV to NAV basis. Benchmark: MSCI AC Asia Pacific

Cumi	Cumulative Performance (%)				Annualised Performance (%)				
1M 3M		6M 1Y		3Y	5Y	10Y	Since Incept		
3.97	11.33	12.09	16.27	-0.82	5.08	3.72	2.59		
-1.23	5.76	6.49	10.46	-2.50	4.00	3.19	2.41		
4.61	7.69	7.14	12.06	-3.16	4.05	5.38	3.53		
	3.97 -1.23	3.97 11.33 -1.23 5.76	3.97 11.33 12.09 -1.23 5.76 6.49	1M 3M 6M 1Y   3.97 11.33 12.09 16.27   -1.23 5.76 6.49 10.46	1M 3M 6M 1Y 3Y   3.97 11.33 12.09 16.27 -0.82   -1.23 5.76 6.49 10.46 -2.50	1M 3M 6M 1Y 3Y 5Y   3.97 11.33 12.09 16.27 -0.82 5.08   -1.23 5.76 6.49 10.46 -2.50 4.00	1M 3M 6M 1Y 3Y 5Y 10Y   3.97 11.33 12.09 16.27 -0.82 5.08 3.72   -1.23 5.76 6.49 10.46 -2.50 4.00 3.19		

Source: Morningstar. Performance as at 29 February 2024, SGD basis, with dividends and distributions reinvested, if any. Performance figures for 1 month till 1 year show the % change, while performance figures above 1 year show the average annual compounded returns. Since inception performance under 1 year is not annualised.

^Includes the effect of the current subscription fee that is charged, which an investor might or might not pay.

### **Fund Information**

Fund Size SGD 12.55 mil

Base Currency SGD

# **Fund Ratings**



as of 29 February 2024

### **Contact Details**

UOB Asset Management Ltd 80 Raffles Place #03-00 UOB Plaza 2 Singapore 048624

#### Hotline

1800 22 22 228(8am to 8pm daily, Singapore time)

#### **Email**

uobam@UOBGroup.com

### Website

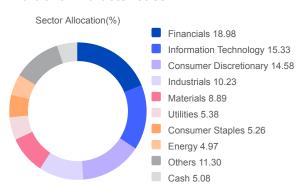
uobam.com.sg

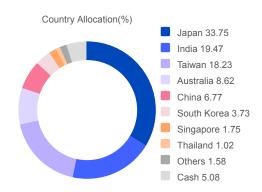


March 2024 UOB Asset Management

# United Asia Pacific Growth Fund

# **Portfolio Characteristics**





# Top 10 Holdings(%)

TUNG HO STEEL ENTERPRISE CORP	3.20	OBIC CO LTD	1.84
RADIANT OPTO-ELECTRONICS CORP	3.10	YAMAHA CORP	1.83
BHARAT PETROLEUM CORP LTD	2.74	JFE HOLDINGS INC	1.81
ARCADYAN TECHNOLOGY CORP	2.68	NOMURA RESEARCH INSTITUTE LTD	1.81
KOMATSU LTD	1.84	NIPPON TELEGRAPH & TELEPHONE C	1.80

## **Share Class Details**

Share Class	NAV Price	Bloomberg Ticker		ISIN Code		Inception Date	Subscription mode	
_	SGD 1.965	UOE	BREGR SP	SG9999001069		Apr 95	Cash, SRS	
Share Class	Min. initial investment			Min. subsequent investment		Subscription fee(%)	Annual management fee(%)	
-	SGD 500		SGD 500		5		1.00	

March 2024 UOB Asset Management

# United Asia Pacific Growth Fund

### Important Notice & Disclaimers

Investors should consider carefully whether to subscribe for units in the base currency of the Fund or for units in various classes which are denominated in their respective currencies. The difference in the performances of the Fund in various currencies, if applicable, is a reflection of fluctuating exchange rates during the relevant period.

A prospectus for the fund(s) (the "Fund(s)") may be obtained from the Manager or any of its appointed distributors. Investors should read the prospectus before deciding whether to subscribe for or purchase units in the Fund(s) ("Units"). All applications for Units must be made on application forms accompanying the prospectus or otherwise as described in the prospectus. Past performance of the Fund(s) or the Manager and any prediction, projection or forecast on the economy or markets are not necessarily indicative of the future or likely performance of the Fund(s) or the Manager. Any extraordinary performance may be due to exceptional circumstances which may not be sustainable. The value of Units and any income from the Fund(s) may fall as well as rise. The above information is strictly for general information only and must not be construed as an offer or solicitation to deal in Units, nor a recommendation to invest in any company mentioned herein. Investments in unit trusts are not obligations of, deposits in, or guaranteed or insured by UOB, UOBAM, or any affiliates or distributors. The Fund may use or invest in financial derivative instruments and you should be aware of the risks associated with investments in financial derivative instruments which are described in the Fund's prospectus. An investment in unit trusts is subject to investment risks and foreign exchange risks, including the possible loss of the principal amount invested. Investors may wish to seek advice from a financial adviser before making a commitment to invest in Units. In the event an investor chooses not to seek advice from a financial adviser, the investor should consider carefully whether the Fund(s) is/are suitable for him.

MSCI Data are exclusive property of MSCI. MSCI Data are provided "as is", MSCI bears no liability for or in connection with MSCI Data. MSCI full disclaimer at <a href="msci.com/notice-and-disclaimer-for-reporting-licenses">msci.com/notice-and-disclaimer-for-reporting-licenses</a>.

This advertisement has not been reviewed by the Monetary Authority of Singapore.

UOB Asset Management Ltd Company Reg No. 198600120Z