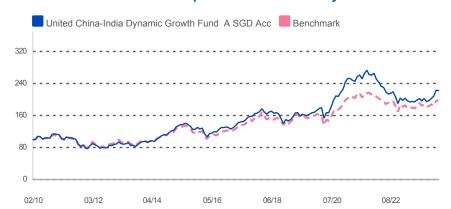


United China-India Dynamic Growth Fund

Investment Objective

The investment objective of the Fund is to achieve medium to long term capital appreciation through investing mainly in the securities of corporations in, or corporations listed or to be listed on stock exchanges in, or corporations (wherever located) which, in the opinion of the Managers, derive significant revenue or profits from or have significant assets or business interests in, the People's Republic of China (China) or the Republic of India (India).

Fund Performance Since Inception in Base Currency



Fund performance is calculated on a NAV to NAV basis. Benchmark: Since Inception - 30 Aug 15: 50% MSCI China and 50% MSCI India; 31 Aug 15 - Current: 25% SSE 50 China A Share, 25% MSCI China and 50% MSCI India.

Cumulative Performance (%)				Annualised Performance (%)				
1M	3M	6M	1Y	3Y	5Y	10Y	Since Incept	
-0.27	9.84	9.95	14.73	-3.56	5.98	8.65	5.87	
-5.25	4.35	4.45	8.99	-5.20	4.89	8.10	5.49	
0.92	5.47	5.74	10.96	-1.34	4.41	7.27	4.99	
	-0.27 -5.25	-0.27 9.84 -5.25 4.35	-0.27 9.84 9.95 -5.25 4.35 4.45	-0.27 9.84 9.95 14.73 -5.25 4.35 4.45 8.99	1M 3M 6M 1Y 3Y -0.27 9.84 9.95 14.73 -3.56 -5.25 4.35 4.45 8.99 -5.20	1M 3M 6M 1Y 3Y 5Y -0.27 9.84 9.95 14.73 -3.56 5.98 -5.25 4.35 4.45 8.99 -5.20 4.89	1M 3M 6M 1Y 3Y 5Y 10Y -0.27 9.84 9.95 14.73 -3.56 5.98 8.65 -5.25 4.35 4.45 8.99 -5.20 4.89 8.10	

Source: Morningstar. Performance as at 31 March 2024, SGD basis, with dividends and distributions reinvested, if any. Performance figures for 1 month till 1 year show the % change, while performance figures above 1 year show the average annual compounded returns. Since inception performance under 1 year is not annualised.

Fund Information

Fund Size SGD 11.59 mil

Base Currency SGD

Contact Details

UOB Asset Management Ltd 80 Raffles Place #03-00 UOB Plaza 2 Singapore 048624

Hotline

1800 22 22 228(8am to 8pm daily, Singapore time)

Emai

uobam@UOBGroup.com

Website

uobam.com.sg

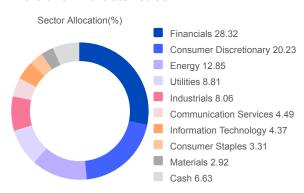


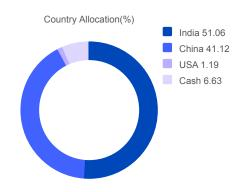
[^]Includes the effect of the current subscription fee that is charged, which an investor might or might not pay.

April 2024 UOB Asset Management

United China-India Dynamic Growth Fund

Portfolio Characteristics





Top 10 Holdings(%)

GAIL INDIA LTD	4.36	BANK OF BEIJING CO LTD	3.43
BHARAT PETROLEUM CORP LTD	4.13	BAJAJ AUTO LTD	3.17
INDIAN OIL CORP LTD	3.81	SHANDONG HI-SPEED CO LTD	3.12
HISENSE HOME APPLIANCES GROUP	3.48	BIRLASOFT LTD	3.11
POWER GRID CORP OF INDIA LTD	3.45	REC LTD	3.08

Share Class Details

Share Class	NAV Price	Bloomberg Ticker		ISIN Code		Inception Date	Subscription mode	
A SGD Acc	SGD 2.243	UC	UCIDGRS SP SG99990069		6597	Feb 10	Cash, SRS	
Share Class	Min. initial investment			bsequent stment		Subscription fee(%)	Annual management fee(%)	
A SGD Acc	SGD 1,000	SGD 1,000 SGI		O 500		5	1.50	

April 2024 UOB Asset Management

United China-India Dynamic Growth Fund

Important Notice & Disclaimers

Investors should consider carefully whether to subscribe for units in the base currency of the Fund or for units in various classes which are denominated in their respective currencies. The difference in the performances of the Fund in various currencies, if applicable, is a reflection of fluctuating exchange rates during the relevant period.

A prospectus for the fund(s) (the "Fund(s)") may be obtained from the Manager or any of its appointed distributors. Investors should read the prospectus before deciding whether to subscribe for or purchase units in the Fund(s) ("Units"). All applications for Units must be made on application forms accompanying the prospectus or otherwise as described in the prospectus. Past performance of the Fund(s) or the Manager and any prediction, projection or forecast on the economy or markets are not necessarily indicative of the future or likely performance of the Fund(s) or the Manager. Any extraordinary performance may be due to exceptional circumstances which may not be sustainable. The value of Units and any income from the Fund(s) may fall as well as rise. The above information is strictly for general information only and must not be construed as an offer or solicitation to deal in Units, nor a recommendation to invest in any company mentioned herein. Investments in unit trusts are not obligations of, deposits in, or guaranteed or insured by UOB, UOBAM, or any affiliates or distributors. The Fund may use or invest in financial derivative instruments and you should be aware of the risks associated with investments in financial derivative instruments which are described in the Fund's prospectus. An investment in unit trusts is subject to investment risks and foreign exchange risks, including the possible loss of the principal amount investors may wish to seek advice from a financial adviser before making a commitment to invest in Units. In the event an investor chooses not to seek advice from a financial adviser, the investor should consider carefully whether the Fund(s) is/are suitable for him.

The blended index return is calculated by UOB Asset Management Ltd using end of day index level values licensed from MSCI ("MSCI Data"), which are provided "as is". MSCI bears no liability for or in connection with MSCI Data. MSCI full disclaimer at msci.com/notice-and-disclaimer-for-blended-index-returns.

This advertisement has not been reviewed by the Monetary Authority of Singapore.

UOB Asset Management Ltd Company Reg No. 198600120Z