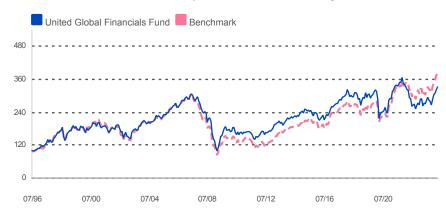


United Global Financials Fund

Investment Objective

The investment objective of the Fund is to achieve long-term capital appreciation by investing, primarily, in securities issued by banks, finance companies, insurers and other corporations which carry on the business of financial services or which derive their revenues from subsidiaries carrying on the business of banking and/ or financial services.

Fund Performance Since Inception in Base Currency



Fund performance is calculated on a NAV to NAV basis. Jul 96 – May 20: MSCI World Financials Index; Jun 20 - Present: MSCI AC World Financials Index

| | Cumu | Cumulative Performance (%) | | | | Annualised Performance (%) | | | |
|-------------------------|-------|----------------------------|-------|-------|-------|----------------------------|------|-----------------|--|
| Performance | 1M | 3M | 6M | 1Y | 3Y | 5Y | 10Y | Since Incept | |
| | | | | | | | | | |
| Fund NAV to NAV | 3.44 | 9.23 | 18.57 | 26.13 | 0.97 | 2.71 | 4.04 | 4.42 | |
| Fund (Charges applied^) | -1.73 | 3.76 | 12.64 | 19.83 | -0.74 | 1.66 | 3.51 | 4.23 | |
| Benchmark | 4.71 | 11.81 | 21.54 | 30.08 | 8.47 | 9.64 | 7.70 | 5.03 | |
| | | | | | | | | | |

Source: Morningstar. Performance as at 31 March 2024, SGD basis, with dividends and distributions reinvested, if any. Performance figures for 1 month till 1 year show the % change, while performance figures above 1 year show the average annual compounded returns. Since inception performance under 1 year is not annualised.

Fund Information

Fund Size SGD 14.98 mil

Base Currency

Fund Ratings



as of 31 March 2024

Contact Details

UOB Asset Management Ltd 80 Raffles Place #03-00 UOB Plaza 2 Singapore 048624

Hotline

1800 22 22 228(8am to 8pm daily, Singapore time)

Email

uobam@UOBGroup.com

Website

uobam.com.sg

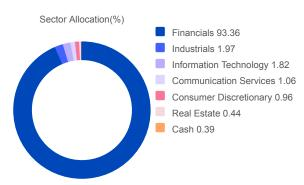


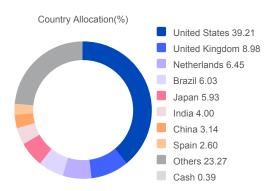
[^]Includes the effect of the current subscription fee that is charged, which an investor might or might not pay.

April 2024 UOB Asset Management

United Global Financials Fund

Portfolio Characteristics





Top 10 Holdings(%)

| Visa Inc | 4.56 | Allianz SE | 2.65 |
|------------------------------------|------|------------------|------|
| Goldman Sachs Group Inc/The | 3.03 | Fiserv Inc | 2.56 |
| Intercontinental Exchange Inc | 2.93 | ASR Nederland NV | 2.43 |
| S&P Global Inc | 2.82 | Aegon Ltd | 2.33 |
| Banco Bilbao Vizcaya Argentaria SA | 2.78 | Morgan Stanley | 2.22 |

Share Class Details

| Share Class | NAV Price | Bloomberg Ticker | ISIN Cod | le Inception Date | Subscription mode | |
|-------------|----------------------------|---------------------|--------------------|---------------------|--------------------------|--|
| _ | SGD 3.007 | UOBGCAI SP | SG9999001 | 234 Jul 96 | Cash, SRS | |
| Share Class | Min. initial investment | | bsequent stment | Subscription fee(%) | Annual management fee(%) | |
| | SGD 1,000 | SGI | 500 5 | | 1.50 | |

April 2024 UOB Asset Management

United Global Financials Fund

Important Notice & Disclaimers

Investors should consider carefully whether to subscribe for units in the base currency of the Fund or for units in various classes which are denominated in their respective currencies. The difference in the performances of the Fund in various currencies, if applicable, is a reflection of fluctuating exchange rates during the relevant period.

A prospectus for the fund(s) (the "Fund(s)") may be obtained from the Manager or any of its appointed distributors. Investors should read the prospectus before deciding whether to subscribe for or purchase units in the Fund(s) ("Units"). All applications for Units must be made on application forms accompanying the prospectus or otherwise as described in the prospectus. Past performance of the Fund(s) or the Manager and any prediction, projection or forecast on the economy or markets are not necessarily indicative of the future or likely performance of the Fund(s) or the Manager. Any extraordinary performance may be due to exceptional circumstances which may not be sustainable. The value of Units and any income from the Fund(s) may fall as well as rise. The above information is strictly for general information only and must not be construed as an offer or solicitation to deal in Units, nor a recommendation to invest in any company mentioned herein. Investments in unit trusts are not obligations of, deposits in, or guaranteed or insured by UOB, UOBAM, or any affiliates or distributors. The Fund may use or invest in financial derivative instruments and you should be aware of the risks associated with investments in financial derivative instruments which are described in the Fund's prospectus. An investment in unit trusts is subject to investment risks and foreign exchange risks, including the possible loss of the principal amount invested. Investors may wish to seek advice from a financial adviser before making a commitment to invest in Units. In the event an investor chooses not to seek advice from a financial adviser, the investor should consider carefully whether the Fund(s) is/are suitable for him.

MSCI Data are exclusive property of MSCI. MSCI Data are provided "as is", MSCI bears no liability for or in connection with MSCI Data. MSCI full disclaimer at msci.com/notice-and-disclaimer-for-reporting-licenses.

This advertisement has not been reviewed by the Monetary Authority of Singapore.

UOB Asset Management Ltd Company Reg No. 198600120Z