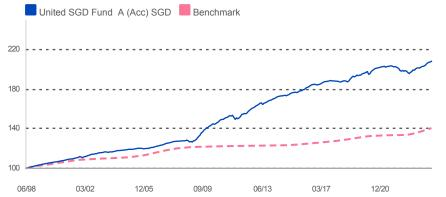
HII UOB Asset Management

United SGD Fund

Investment Objective

The investment focus of the Fund is to invest substantially all its assets in money market and short term interest bearing debt instruments and bank deposits with the objective of achieving a yield enhancement over Singapore dollar deposits.

Fund Performance Since Inception in Base Currency



Fund performance is calculated on a NAV to NAV basis

Benchmark: Since Inception – 2 May 2021: 6-month SIBID rate; 3 May 2021 to 7 Apr 22: 12M Bank Deposit Rate; 8 Apr 22 – Present: 6M Compounded SORA

	Cumulative Performance (%)				Annualised Performance (%)			
Performance By Share Class	1M	3M	6M	1Y	3Y	5Y	10Y	Since Incept
A (Acc) SGD								
Fund NAV to NAV	0.34	0.84	2.45	3.75	0.83	1.52	2.01	2.89
Fund (Charges applied^)	-1.66	-1.18	0.40	1.68	0.15	1.11	1.81	2.81
Benchmark	0.31	0.91	1.85	3.64	1.81	1.57	1.34	1.33
A (Dist) SGD								
Fund NAV to NAV	0.44	0.90	2.45	3.81	0.86	1.54	2.00	2.00
Fund (Charges applied^)	-1.57	-1.12	0.40	1.73	0.18	1.13	1.80	1.80
Benchmark	0.31	0.91	1.85	3.64	1.81	1.57	1.34	1.33

Fund Information

Fund Size SGD 1,683.14 mil Base Currency SGD

Fund Ratings



as of 31 March 2024

Awards

Best Fixed-Income Fund House – UOB Asset Management Ltd. Morningstar Singapore Fund Awards 2017

MORNINGSTAB

Contact Details

UOB Asset Management Ltd 80 Raffles Place #03-00 UOB Plaza 2 Singapore 048624

Hotline

1800 22 22 228(8am to 8pm daily, Singapore time)

Email uobam@UOBGroup.com

Website uobam.com.sg





United SGD Fund

	Cumulative Performance (%)				Annualised Performance (%)			
Performance By Share Class	1M	3M	6M	1Y	3Y	5Y	10Y	Since Incept
B (Acc) SGD								
Fund NAV to NAV	0.38	0.93	2.67	4.14	1.17	1.86	2.35	2.49
Fund (Charges applied^)	-1.62	-1.09	0.61	2.05	0.49	1.44	2.14	2.30
Benchmark	0.31	0.91	1.85	3.64	1.81	1.57	1.34	1.23
S SGD Dist								
Fund NAV to NAV	0.31	0.81	2.42	3.76	0.83	1.51		1.55
Fund (Charges applied^)	-1.70	-1.20	0.37	1.68	0.15	1.10		1.14
Benchmark	0.31	0.91	1.85	3.64	1.81	1.57		1.58
D SGD Acc								
Fund NAV to NAV	0.38	0.86	2.63	4.15				2.76
Fund (Charges applied^)	-1.63	-1.16	0.58	2.07				1.71
Benchmark	0.31	0.91	1.85	3.64				2.62
U SGD Dist								
Fund NAV to NAV	0.33	0.91	2.53	3.88				4.31
Fund (Charges applied^)	-1.67	-1.11	0.48	1.80				2.35
Benchmark	0.31	0.91	1.85	3.64				3.61

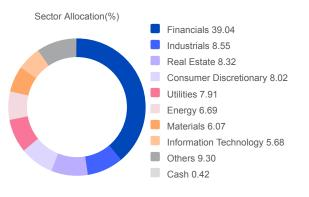
Source: Morningstar. Performance as at 31 March 2024, SGD basis, with dividends and distributions reinvested, if any. Performance figures for 1 month till 1 year show the % change, while performance figures above 1 year show the average annual compounded returns. Since inception performance under 1 year is not annualised.

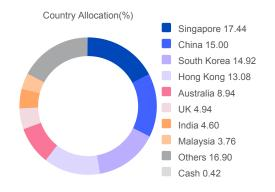
^Includes the effect of the current subscription fee that is charged on subscriptions using cash and/or SRS monies, which an investor might or might not pay.



United SGD Fund

Portfolio Characteristics





Top 5 Holdings(%)

SUMITOMO MITSUI FINANCIA 04/24 4.436	2.46	Effective Duration	1.14 Years
MISC CAPITAL TWO LABUAN COMPANY 04/25 3.625	2.40	Number of Issues	95
CHINA HUADIAN OVERSEAS COMPANY VAR	2.12	Weighted Average Maturity	1.20 Years
KEPPEL LTD 06/25 2.459	2.09	Weighted Average Yield to Maturity	4.44 %
GOODMAN HK FINANCE COMPANY 06/24 4.375	2.02	3 Year Annualised Std Deviation	1.46 %

Fund Statistics

Share Class Details

Share Class	NAV Price	Bloomberg Ticker	ISIN Code	Inception Date	Subscription mode
A (Acc) SGD	SGD 2.047	OUBGPCI SP	SG9999001382	Jun 98	Cash, CPF-OA/SA & SRS
A (Dist) SGD	SGD 0.952	UOBUSAD SP	SG9999010805	Mar 14	Cash, SRS
B (Acc) SGD	SGD 1.309	UOBUSGB SP	SG9999008007	Mar 13	Cash
S SGD Dist	SGD 0.901	UOBSGSG SP	SGXZ16137382	Mar 19	Cash, SRS
D SGD Acc	SGD 1.054	UNUSCDA SP	SGXZ73934531	Apr 22	Cash, CPF-OA/SA & SRS
U SGD Dist	SGD 1.006	UOBUUSG SP	SGXZ33492810	Mar 23	Cash, SRS

Share Class Min. initial investment Min. subsequent investment Subscriptio fee(%)	on Annual management fee(%)
A (Acc) SGD SGD 1,000 SGD 500 2 (Cash, SR - (CPF-OA/S/	
A (Dist) SGD SGD 1,000 SGD 500 2	0.63
B (Acc) SGD SGD 500,000 SGD 100,000 2	0.33
S SGD Dist SGD 1,000 SGD 500 2	0.63
D SGD Acc SGD 1,000 SGD 500 2 (Cash, SR3 - (CPF-OA/S/	
U SGD Dist SGD 1,000 SGD 100 2	0.30

United SGD Fund

Dividends

Share Class	Expected Frequency	Last Distribution	Annualized Yield(%)	Ex-Div Date
A (Dist) SGD	Monthly	0.00317063	4.67	01 Mar 24
S SGD Dist	Monthly	0.00375863	5.03	01 Mar 24
U SGD Dist	Monthly	0.00334733	3.99	01 Mar 24

Important Notice & Disclaimers

Investors should consider carefully whether to subscribe for units in the base currency of the Fund or for units in various classes which are denominated in their respective currencies. The difference in the performances of the Fund in various currencies, if applicable, is a reflection of fluctuating exchange rates during the relevant period.

A prospectus for the fund(s) (the "Fund(s)") may be obtained from the Manager or any of its appointed distributors. Investors should read the prospectus before deciding whether to subscribe for or purchase units in the Fund(s) ("Units"). All applications for Units must be made on application forms accompanying the prospectus or otherwise as described in the prospectus. Past performance of the Fund(s) or the Manager and any prediction, projection or forecast on the economy or markets are not necessarily indicative of the future or likely performance of the Fund(s) or the Manager. Any extraordinary performance may be due to exceptional circumstances which may not be sustainable. The value of Units and any income from the Fund(s) may fall as well as rise. The above information is strictly for general information only and must not be construed as an offer or solicitation to deal in Units, nor a recommendation to invest in any company mentioned herein. Investments in unit trusts are not obligations of, deposits in, or guaranteed or insured by UOB, UOBAM, or any affiliates or distributors. The Fund may use or invest in financial derivative instruments and you should be aware of the risks associated with investments in financial derivative instruments which are described in the Fund's prospectus. An investment in unit trusts is subject to investment risks and foreign exchange risks, including the possible loss of the principal amount invested. Investors may wish to seek advice from a financial adviser before making a commitment to invest in Units. In the event an investor chooses not to seek advice from a financial adviser before making a commitment to invest in Units. In the event an investor chooses not to seek advice from a financial adviser before making a commitment to invest in Units.

This advertisement has not been reviewed by the Monetary Authority of Singapore.

UOB Asset Management Ltd Company Reg No. 198600120Z