BGF Sustainable Global Bond Income Fund A2 U.S. Dollar

BlackRock

March 2024

Unless otherwise stated, Performance, Portfolio Breakdowns and Net Asset information as at: 31-Mar-2024.

INVESTMENT OBJECTIVE

BlackRock Global Funds

The Sustainable Global Bond Income Fund seeks to maximise income without sacrificing long term capital growth in a manner consistent with the principles of environmental, social and governance ("ESG") focused investing. The Fund invests at least 70% of its total assets in fixed income transferable securities denominated in various currencies issued by governments, government agencies, companies and supranationals worldwide, including in emerging markets. In order to maximise income the Fund will seek diversified income sources across a variety of such fixed income transferable securities. The full spectrum of available fixed income securities may be utilised, including investment grade, non-investment grade (which may be significant exposure) and unrated. Currency exposure is flexibly managed.

CUMULATIVE & ANNUALISED PERFORMANCE

	CUMULATIVE (%)					ANNUALISED (% p.a.)		
	1m	3m	6m	YTD	1 y	3у	5у	S.I.
Fund	0.91	0.73	6.73	0.73	7.87	0.09	1.57	1.85
Share Class	-4.14	-4.31	1.39	-4.31	2.48	-1.61	0.53	0.93
[Max IC Applied]								

CALENDAR YEAR PERFORMANCE

	2019	2020	2021	2022	2023
Fund	9.17	2.49	-0.72	-7.35	7.93

The base share class currency is as indicated in the "Key Facts" section. For hedged currency share classes only, the benchmark reflected is in the base currency.



Morningstar, Inc. All Rights Reserved.

KEY FACTS

Asset Class: Fixed Income

Fund Inception Date: 16-Jul-2018

Share Class Inception Date: 16-Jul-2018

Share Class Currency: USD Fund Size (mil): 158.94 USD

Morningstar Category: Global Flexible

Bond - USD Hedged

SFDR Classification: Article 8

ISIN: LU1842103399

Bloomberg Ticker: BGFBIA2L L

FEES AND CHARGES*

Initial Charge: 5.00%

Annual Management Fee: 1.00%

*For Fee details, please refer to the Fund Prospectus.

PORTFOLIO CHARACTERISTICS

Effective Duration: 3.25 yrs

5 Years Beta: -

5 Years Volatility: 7.603 Years Volatility: 5.05

3 Years Beta: -

Average Weighted Maturity: 6.16

Yield To Maturity: 6.40% Number of Holdings: 950

PORTFOLIO MANAGERS

Rick Rieder Amer Bisat Charlotte Widjaja

BGF Sustainable Global Bond Income Fund A2 U.S. Dollar

BlackRock.

BlackRock Global Funds



Fund

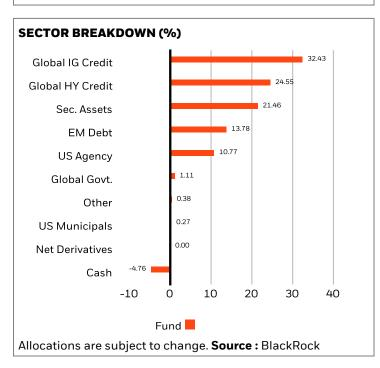
BGF Sustainable Global Bond Income FundA2 U.S. Dollar

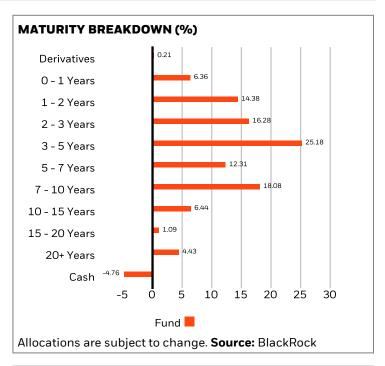
BGF Sustainable Global Bond Income Fund A2 U.S. Dollar

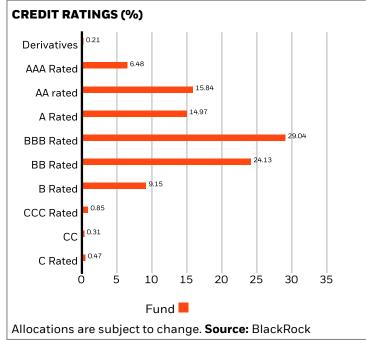
BlackRock

TOP 10 HOLDINGS (%)	
UMBS 30YR TBA	5.25%
UMBS 30YR TBA(REG A)	4.72%
FNMA 30YR UMBS SUPER	0.80%
NC5 VOLKSWAGEN INTERNATIONAL FINA RegS 3.5 12/31/2079	0.75%
FORVIA SE RegS 3.125 06/15/2026	0.66%
TOTALENERGIES SE MTN RegS 3.369 12/31/2079	0.59%
FORD MOTOR CREDIT COMPANY LLC MTN 5.125 02/20/2029	0.57%
BPCE SA MTN 144A 5.975 01/18/2027	0.51%
UBS GROUP AG 144A 6.327 12/22/2027	0.50%
NCMS_18-SOX E 144A	0.46%
Total of Portfolio	14.81%

BlackRock Global Funds







IMPORTANT INFORMATION:

Prior to 9 February 2024, the Fund was managed by Rick Rieder, Amer Bisat, Charlotte Widjaja and Souheir Asba. On 30 August 2022, the Fund name was changed from Blackrock ESG Global Bond Income Fund to Blackrock Sustainable Global Bond Income Fund. On 16 September 2021, the Fund name was changed from BlackRock Global Bond Income Fund to BlackRock ESG Global Bond Income Fund. The Fund changed its investment policy and objective on 16 September 2021. Prior to this performance of the Fund was achieved under circumstances that no longer apply.

Unless otherwise specified, all information as of 15-Apr-2024.

This advertisement or publication has not been reviewed by the Monetary Authority of Singapore. For distributing share classes, dividends are not guaranteed and may be paid out of capital. Dividend data may not be available on the issue date of this factsheet. Details on distribution may be available on request. Payments on dividends result in a reduction of the NAV per share of the Fund on the ex-dividend date. Actual dividend payout will be subject to the manager's discretion. Fund performance is shown on a NAV to NAV basis on the assumption that all distributions are reinvested, taking into account all charges which would have been payable upon such reinvestment. The Fund may use or invest in financial derivatives. In Singapore, this material is issued by BlackRock (Singapore) Limited (company registration number: 200010143N). This material is for informational purposes only and does not constitute an offer or solicitation to purchase or sell units in the Fund. Sources: BlackRock and Morningstar. Investment involves risk. Past performance is not necessarily a guide to future performance or returns. The value of investments and the income from them can fluctuate and is not guaranteed. Rates of exchange may cause the value of investments to go up or down. Investors may not get back the amount they invest. Individual stock price/figure does not represent the return of the Fund. BlackRock Global Funds (BGF) is an open-ended investment company established in Luxembourg which is available for sale in certain jurisdictions only. BGF is not available for sale in the U.S. persons. Product information concerning BGF should not be published in the U.S. BGF has appointed BlackRock (Singapore) Limited as its Singapore representative and agent for service of process.

Subscriptions in BGF are valid only if made on the basis of the current Prospectus and the Product Highlights Sheet available on our website www.blackrock.com/sg and you must read these documents before you invest. Investors may wish to seek advice from a financial adviser before purchasing units of the Fund. In the event that you choose not to seek advice from a financial adviser, you should consider carefully whether the Fund in question is suitable for you. Any past payout yields and payments are not indicative of future payout yields and payments. Distributions (if any) is not guaranteed and might be changed at the discretion of the Directors or Manager. Distribution may be declared out of income and/or capital of the Fund, in accordance with the prospectus. Such distributions may result in an immediate reduction of the net asset value per unit in the Fund. Some funds may generate a material portion of their payout income from financial derivatives. This may expose the funds to a higher degree of risk. These risks are described in the funds' prospectuses.

© 2024 BlackRock, Inc., All Rights Reserved.