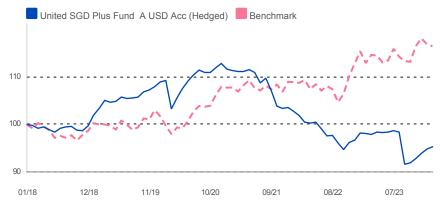


United SGD Plus Fund

Investment Objective

The Fund seeks to maximise long term return through capital appreciation and/or income for investors by investing primarily in fixed income or debt securities.

Fund Performance Since Inception in Base Currency



Fund performance is calculated on a NAV to NAV basis.

Benchmark: The performance of the Fund will be measured against an absolute return benchmark of 3% per annum

Cumulative Performance (%)			%)	Annualised Performance (%)			
1M	3M	6M	1Y	3Y	5Y	10Y	Since Incept
0.53	2.69	-3.15	-2.85	-5.07	-1.62		-0.79
-2.49	-0.39	-6.05	-5.77	-6.02	-2.21		-1.29
-0.38	-0.01	1.93	3.00	3.00	3.00		3.00
0.58	2.75	4.18	4.53	-2.70	0.11		0.77
-2.44	-0.33	1.05	1.40	-3.68	-0.50		0.20
-0.38	-0.01	1.93	3.00	3.00	3.00		3.00
	0.53 -2.49 -0.38 0.58 -2.44	1M 3M 0.53 2.69 -2.49 -0.39 -0.38 -0.01 0.58 2.75 -2.44 -0.33	1M 3M 6M 0.53 2.69 -3.15 -2.49 -0.39 -6.05 -0.38 -0.01 1.93 0.58 2.75 4.18 -2.44 -0.33 1.05	1M 3M 6M 1Y 0.53 2.69 -3.15 -2.85 -2.49 -0.39 -6.05 -5.77 -0.38 -0.01 1.93 3.00 0.58 2.75 4.18 4.53 -2.44 -0.33 1.05 1.40	1M 3M 6M 1Y 3Y 0.53 2.69 -3.15 -2.85 -5.07 -2.49 -0.39 -6.05 -5.77 -6.02 -0.38 -0.01 1.93 3.00 3.00 0.58 2.75 4.18 4.53 -2.70 -2.44 -0.33 1.05 1.40 -3.68	1M 3M 6M 1Y 3Y 5Y 0.53 2.69 -3.15 -2.85 -5.07 -1.62 -2.49 -0.39 -6.05 -5.77 -6.02 -2.21 -0.38 -0.01 1.93 3.00 3.00 3.00 0.58 2.75 4.18 4.53 -2.70 0.11 -2.44 -0.33 1.05 1.40 -3.68 -0.50	1M 3M 6M 1Y 3Y 5Y 10Y 0.53 2.69 -3.15 -2.85 -5.07 -1.62 -2.49 -0.39 -6.05 -5.77 -6.02 -2.21 -0.38 -0.01 1.93 3.00 3.00 3.00 0.58 2.75 4.18 4.53 -2.70 0.11 -2.44 -0.33 1.05 1.40 -3.68 -0.50

Source: Morningstar. Performance as at 29 February 2024, USD basis, with dividends and distributions reinvested, if any. Performance figures for 1 month till 1 year show the % change, while performance figures above 1 year show the average annual compounded returns. Since inception performance under 1 year is not annualised.

Fund Information

Fund Size USD 17.14 mil

Base Currency SGD

Fund Ratings



as of 29 February 2024

Awards

Best Fixed-Income Fund House – UOB Asset Management Ltd. Morningstar Singapore Fund Awards 2017





Awards 2017

Contact Details

UOB Asset Management Ltd 80 Raffles Place #03-00 UOB Plaza 2 Singapore 048624

Hotline

1800 22 22 228(8am to 8pm daily, Singapore time)

Email

uobam@UOBGroup.com

Website

uobam.com.sg

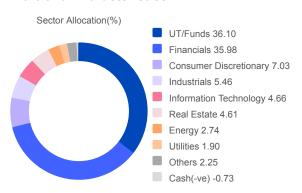


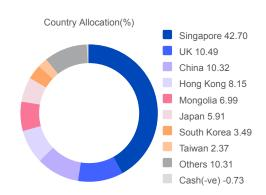
[^]Includes the effect of the current subscription fee that is charged, which an investor might or might not pay.

March 2024 UOB Asset Management

United SGD Plus Fund

Portfolio Characteristics





Top 5 Holdings(%)

UNITED SGD FUND - CLASS A SGD ACC	26.55
UNITED ASIAN HIGH YIELD BOND FUND - CLASS SGD ACC	9.54
MONGOLIAN MORTGAGE CO COMPANY 01/27 11.5	4.60
BAIC FINANCE INV CO LTD COMPANY 03/24 2	3.53
STANDARD CHARTERED PLC 12/99 VAR	3.48

Fund Statistics

Effective Duration	1.76 Years
Number of Issues	38
Weighted Average Maturity	1.76 Years
Weighted Average Yield to Maturity	5.56 %
3 Year Annualised Std Deviation	5.35 %

Share Class Details

Share Class	NAV Price	Bloomberg Ticker	ISIN Code	Inception Date	Subscription mode
A USD Acc (Hedged)	USD 0.954	USPAAUH SP	SG9999017164	Jan 18	Cash
E USD Dist (Hedged)	USD 0.828	USPEUDH SP	SG9999018444	Oct 18	Cash

Share Class	Min. initial investment	Min. subsequent investment	Subscription fee(%)	Annual management fee(%)
A USD Acc (Hedged)	USD 1,000	USD 500	3	0.90
E USD Dist (Hedged)	USD 1,000,000	USD 500,000	3	0.90

Dividends

Share Class	Expected Frequency	Last Distribution	Annualized Yield(%)	Ex-Div Date
E USD Dist (Hedged)	Monthly	0.00379096	5.47	01 Feb 24

March 2024 UOB Asset Management

United SGD Plus Fund

Important Notice & Disclaimers

Investors should consider carefully whether to subscribe for units in the base currency of the Fund or for units in various classes which are denominated in their respective currencies. The difference in the performances of the Fund in various currencies, if applicable, is a reflection of fluctuating exchange rates during the relevant period.

A prospectus for the fund(s) (the "Fund(s)") may be obtained from the Manager or any of its appointed distributors. Investors should read the prospectus before deciding whether to subscribe for or purchase units in the Fund(s) ("Units"). All applications for Units must be made on application forms accompanying the prospectus or otherwise as described in the prospectus. Past performance of the Fund(s) or the Manager and any prediction, projection or forecast on the economy or markets are not necessarily indicative of the future or likely performance of the Fund(s) or the Manager. Any extraordinary performance may be due to exceptional circumstances which may not be sustainable. The value of Units and any income from the Fund(s) may fall as well as rise. The above information is strictly for general information only and must not be construed as an offer or solicitation to deal in Units, nor a recommendation to invest in any company mentioned herein. Investments in unit trusts are not obligations of, deposits in, or guaranteed or insured by UOB, UOBAM, or any affiliates or distributors. The Fund may use or invest in financial derivative instruments and you should be aware of the risks associated with investments in financial derivative instruments which are described in the Fund's prospectus. An investment in unit trusts is subject to investment risks and foreign exchange risks, including the possible loss of the principal amount invested. Investors may wish to seek advice from a financial adviser before making a commitment to invest in Units. In the event an investor chooses not to seek advice from a financial adviser before making a commitment to invest in Units. In the event an investor chooses not to seek advice from a financial adviser before making a commitment to invest in Units.

This advertisement has not been reviewed by the Monetary Authority of Singapore.

UOB Asset Management Ltd Company Reg No. 198600120Z