A Accumulation EUR | Data as at 29.02.2024

Fund objectives and investment policy

The Fund aims to provide capital growth by investing in equity and equity related securities of Central and Eastern European companies.

Special information

Due to the unprecedented geo-political situation caused by Russia's invasion of Ukraine and the resultant impact of sanctions and actions of governments and market counterparties on certain Russian issuers and assets, the calculation of the net asset value (NAV) and the issue and redemption of all share classes in the fund was suspended with effect from 25 February 2022 to 18 July 2022. Russian equities and equity related securities held by the fund as of 25 February 2022 were allocated on 18 July 2022 to two newly created share classes (X9 and Y9) within the fund. Shares in these new classes were issued on the same day to each shareholder in the fund on the basis of their percentage holding in the Fund on 25 February 2022. Following that allocation, the fund (through its share classes other than the two newly created classes) has no more exposure to Russian equities and equity related securities and will not make any further investments in Russian securities until further notice. This is consistent with the fund's target benchmark from which all Russian equities have been removed since 9 March 2022.

This fund may use financial derivative instruments as a part of the investment process. Derivatives carry a high degree of risk and should only be considered by sophisticated investors.

This fund does not have the objective of sustainable investment or binding environmental or social characteristics as defined by Regulation (EU) 2019/2088 on Sustainability-related Disclosures in the Financial Services Sector (the "SFDR"). Any references to the integration of sustainability considerations are made in relation to the processes of the investment manager or the Schroders Group and are not specific to the fund.

Past Performance is not a guide to future performance and may not be repeated. The value of investments and the income from them may go down as well as up and investors may not get back the amounts originally invested. Exchange rate changes may cause the value of any overseas investments to rise or fall. Please note the Special Information section included above when reviewing the past performance of the fund.

A Accumulation EUR | Data as at 29.02.2024

Share class performance (%)

Performance (%)	1 month	3 months	6 months	YTD	1 year	3 years	5 years	10 years
Fund (bid to bid)	6.3	13.4	16.2	9.7	38.7	-38.4	-30.9	-2.6
Fund (offer to bid)	1.0	7.7	10.4	4.2	31.8	-41.5	-34.3	-7.5
Comparator	3.6	9.2	11.7	7.7	25.6	-43.6	-44.7	-36.6

Annualized performance (%)	3 years	5 years	10 years
Fund (bid to bid)	-14.9	-7.1	-0.3
Fund (offer to bid)	-16.3	-8.1	-0.8
Comparator	-17.4	-11.2	-4.5

Performance over 10 years (%)



Past performance and any forecasts are not necessarily a guide to the future or likely performance.

The value of investments and income from them can go down as well as up and is not guaranteed. The distributions are not guaranteed. Ordinarily, they will be reviewed annually. In the event of the Fund's income and realised gains being less than indicated distribution amount per unit per annum, distributions will be made from capital. Investors should be aware that the distributions may exceed the income and realised gains of the Fund at times and lead to a reduction of the amount originally invested, depending on the date of initial investment. Some performance differences between the fund and the benchmark may arise as the benchmark returns are not adjusted for non-dealing days of the fund. Where 'since inception' performance figures are stated, please note that the inception date is the same as the share class launch date under 'Fund Facts'.

Fund facts

i unu lacto	
Fund manager	Rollo Roscow Mohsin Memon
Managed fund since	01.11.2014 ; 01.11.2014
Fund management company	Schroder Investment Management (Europe) S.A.
Domicile	Luxembourg
Fund launch date	28.01.2000
Share class launch date	28.01.2000
Fund base currency	EUR
Share class currency	EUR
Fund size (Million)*	EUR 530.80
Number of holdings*	37
Comparator	MSCI EFM Europe + CIS (E+C) Index Net (TR) index
Unit NAV	EUR 21.1349
Dealing frequency	Daily
Distribution rate	No Distribution
Distribution frequency	No Distribution
Fees & expenses	
Initial sales charge up to	5.00%
Annual management fee	1.500%
Ongoing charge	1.87%
Redemption fee up to	0.00%
Purchase details	
Minimum initial	FUR 1 000 · USD 1 000

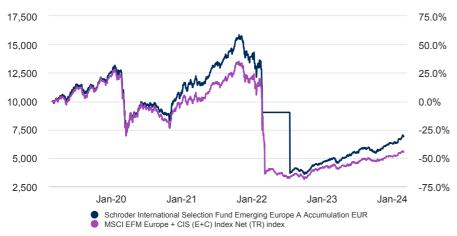
Minimum initial subscription	EUR 1,000 ; USD 1,000 or their near equivalent in any other freely convertible currency.	
Codes		
ISIN	LU0106817157	
Bloomberg	SCHEMAA LX	
SEDOL	5883972	
Reuters code	LU0106817157.LUF	

*Please refer to the Special information section above.

Schroders Schroder International Selection Fund Emerging Europe

A Accumulation EUR | Data as at 29.02.2024

Return of EUR 10,000

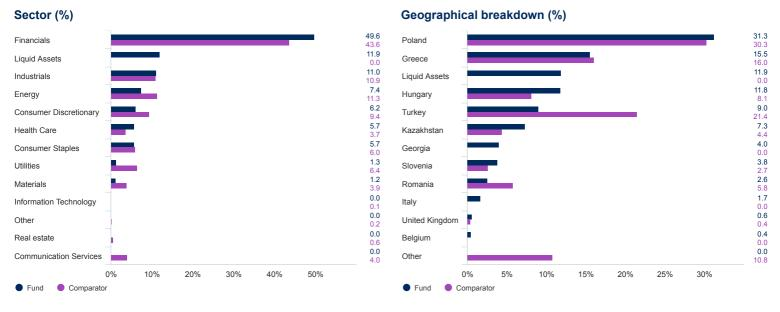


The fund was suspended from 25 February 2022 to 18 July 2022. Russia was removed from the target benchmark with effect from 9 March 2022. Please refer to the Special information section above. The chart is for illustrative purposes only and does not reflect an actual return on any investment.

Returns are calculated bid to bid (which means performance does not include the effect of any initial charges), net income reinvested, net of fees.

Asset allocation

The Fund continues to hold Russian equities and equity related securities which have been allocated to two new share classes (X9 and Y9). Please refer to the Special information section above.



Risk statistics & financial ratios

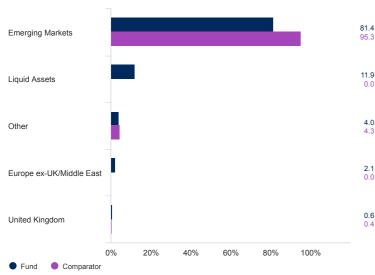
	Fund	Comparator
Dividend Yield (%)	3.1	-
Price to book	1.3	-
Price to earnings	8.1	-
Predicted Tracking error (%)	5.9	-

Source: Morningstar, and Schroders for the Predicted tracking error. The above ratios are based on bid to bid price based performance data. These financial ratios refer to the average of the equity holdings contained in the fund's portfolio and in the benchmark (if mentioned) respectively.

Schroders Schroder International Selection Fund Emerging Europe

A Accumulation EUR | Data as at 29.02.2024

Region (%)



Top 10 holdings (%)

Holding name	%
OTP Bank Nyrt	6.9
Powszechna Kasa Oszczednosci Bank Polski SA	5.4
LPP SA	5.0
Kaspi.KZ JSC	4.4
Richter Gedeon Nyrt	4.4
Polski Koncern Naftowy ORLEN SA	4.3
Piraeus Financial Holdings SA	3.8
National Bank of Greece SA	3.5
Eurobank Ergasias Services and Holdings SA	3.4
Nova Ljubljanska Banka dd	3.4

Source: Schroders. Top holdings and asset allocation are at fund level. Derivatives are displayed on the notional basis of the underlying exposure where possible. Due to the different treatment of derivative types, the allocation to Liquid Assets may vary between each chart. For illustrative purposes only and does not constitute to any recommendations to invest in the above-mentioned security/sector/country.

Share class available

	A Accumulation EUR	A Distribution EUR	
Distribution frequency	No Distribution	Annually	
ISIN	LU0106817157	LU0106820458	
Bloomberg	SCHEMAA LX	SCHEMAI LX	
SEDOL	5883972	5882708	

Contact information

Schroder Investment Management (Europe) S.A. 5, rue Höhenhof Sennigerberg Luxembourg L-1736 Tel: +352 341 342 202 Fax: +352 341 342 342

Schroder Investment Management (Singapore) Ltd 138 Market Street #23-01 CapitaGreen Singapore 048946 Tel: (65) 6534 4288 Fax: (65) 6536 6626

For your security, all telephone calls are recorded Schroders Reg No 199201080H

Benchmark and corporate action information

Please refer to the Special information section above.

Please note Russia was removed from the target benchmark with effect from 9 March 2022.

Effective 21.09.2023, the target benchmark MSCI Emerging Markets Europe 10/40 (Net TR) index has been removed and the new comparator benchmark, the MSCI EFM Europe + CIS (E+C) Index (Net TR) have been added. Benchmark names in this document may be abbreviated. Please refer to the funds' legal documents for the full benchmark name.

Benchmarks: (If applicable)

Some performance differences between the fund and the benchmark may arise because the fund performance is calculated at a different valuation point from the benchmark. The fund is not managed with reference to a benchmark. The comparator benchmark has been selected because the investment manager believes that the benchmark is a suitable comparison for performance purposes given the fund's investment objective and policy.

A Accumulation EUR | Data as at 29.02.2024

Source and ratings information

Source of all performance data, unless otherwise stated: Morningstar, bid to bid, net income reinvested, net of fees.

Important information

This advertisement or publication has not been reviewed by the Monetary Authority of Singapore.

Schroder International Selection Fund (the "Company"), a Luxembourg-registered open-ended investment company, is the responsible person for the Company's sub-funds (each, a"Fund"and collectively, the"Funds") recognised under Section 287 of the Securities and Futures Act of Singapore, and has appointed Schroder Investment Management (Singapore) Ltd as its Singapore corporate representative in this regard. This document does not constitute an offer to anyone, or a solicitation by anyone, to subscribe for shares in any Fund. Nothing in this document should be construed as advice or a recommendation to buy or sell shares in any Fund. This document is published for information and general circulation only and does not have any regard to the specific investment objectives, financial situation and the particular needs of any specific person who may receive this document. Investors should seek independent advice from a financial advisor before investing in shares of any Fund. Subscriptions in shares of any Fund can only be made on the basis of its latest Product Highlights Sheet and prospectus, copies of which can be obtained from Schroder Investment Management (Singapore) Ltd. or its distributors. Investors need to read the Product Highlights Sheet and the prospectus of each Fund carefully before investing. Investors also should consider each Fund's investment objective, risks, charges and expenses carefully before investing. Investments in any Fund involves risks which are fully described in the Fund's prospectus. Past performance of each Fund or the managers, and any economic and market trends or forecast, are not necessarily indicative of the future or likely performance of the Fund or the manager. The value of shares of each Fund, and the income accruing to the shares, if any, of the Fund, may fall as well as rise and investors may not get back the full amount invested. Investors investing in a Fund denominated in a non-local currency should be aware of exchange rate risks. The views and opinions expressed in this document may change without notice. This document is issued by Schroder Investment Management (Europe) S.A., R.C.S. Luxembourg: B 37.799, 5, rue Höhenhof, L-1736 Senningerberg. In case of discrepancy between the English and Chinese versions, the English version shall prevail.

Third party data is owned or licensed by the data provider and may not be reproduced or extracted and used for any other purpose without the data provider's consent. Third party data is provided without any warranties of any kind. The data provider and issuer of the document shall have no liability in connection with the third party data. The Prospectus and/or www.Schroders.com contains additional disclaimers which apply to the third party data.

With effect from 3 March 2022, the Manager's order execution and placement policy may be accessed on the Manager's website.