A Distribution GBP Hedged | Data as at 30.04.2024

Fund objectives and investment policy

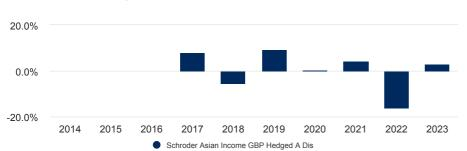
The Schroder Asian Income (the "Fund") aims to provide income and capital growth over the medium to longer term by investing primarily in Asian equities (including real estate investment trusts) and Asian fixed income securities.

This fund may use financial derivative instruments as a part of the investment process. Derivatives carry a high degree of risk and should only be considered by sophisticated investors. **Past Performance is not a guide to future performance and may not be repeated. The** value of investments and the income from them may go down as well as up and investors may not get back the amounts originally invested. Exchange rate changes may cause the value of investments to fall as well as rise. Performance data does not take into account any commissions and costs, if any, charged when units or shares of any fund, as applicable, are issued and redeemed.

Share class performance (%)

Performance (%)	1 month	3 months	6 months	YTD	1 year	3 years p.a.	5 years p.a.	Since inception p.a.
Fund (bid to bid)	-0.2	4.9	11.8	4.6	6.3	-3.8	-0.7	0.6
Fund (offer to bid)	-5.2	-0.3	6.2	-0.7	1.0	-5.4	-1.7	-0.1

Performance over 10 years (%)



Past performance and any forecasts are not necessarily a guide to the future or likely performance.

The value of investments and income from them can go down as well as up and is not guaranteed. Returns of more than 1 year are annualised. The distributions are not guaranteed and might be changed at the Manager's discretion in accordance with the Trust Deed. Ordinarily, they will be reviewed annually. In the event of the Fund's income and realised gains being less than indicated distribution amount per unit per annum, distributions will be made from capital, subject to trustee approval. Investors should be aware that the distributions may exceed the income and realised gains of the Fund at times and lead to a reduction of the amount originally invested, depending on the date of initial investment. The performance returns shown above are calculated based on the NAV after dilution adjustments (if any) have been applied. Where 'since inception' performance figures are stated, please note that the inception date is the same as the share class launch date under 'Fund Facts'.

Fund facts

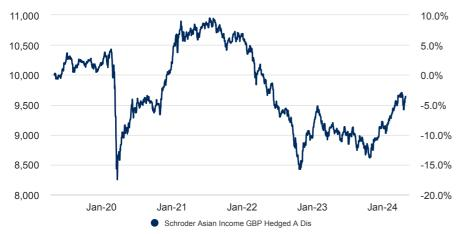
Fund manager	Asia Multi-Asset team led by Keiko Kondo
Fund management company	Schroder Investment Management (Singapore) Ltd
Domicile	Singapore
Fund launch date	21.10.2011
Share class launch date	03.10.2016
Fund base currency	SGD
Share class currency	GBP
Fund size (Million)	SGD 3,049.64
Unit NAV	GBP 0.7440
Dealing frequency	Daily
Distribution rate	Variable
Distribution frequency	Monthly
Subscription mode	Cash

Fees & expenses

Initial sales charge up to	5.00%
Annual management fee	1.250%
Redemption fee up to	0.00%
Purchase details	
Minimum initial subscription	GBP 1,000
	GBP 1,000

A Distribution GBP Hedged | Data as at 30.04.2024

Return of GBP 10,000



Risk statistics & financial ratios

	Fund
Annual volatility (%) (3y)	8.5
Sharpe ratio (3y)	-0.7

Source: Morningstar. The above ratios are based on bid to bid price based performance data.

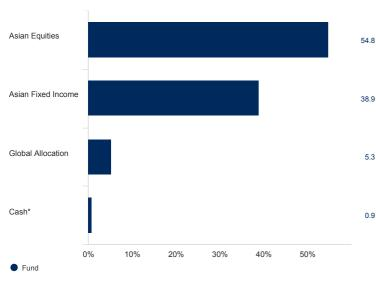
The chart is for illustrative purposes only and does not reflect an actual return on any investment.

Returns are calculated bid to bid (which means performance does not include the effect of any initial charges), net income reinvested, net of fees.

Asset allocation

*Physical Cash is 2.6%, Synthetic Cash is -1.7%

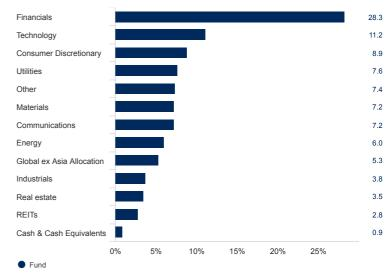




Sector (%)

5.3

0.9



A Distribution GBP Hedged | Data as at 30.04.2024

Geographical breakdown (%)

sset Type	Equities	Fixed	Total	Holding name
		Income		TAIWAN SEMICONDUCTOR MANUFACTURING
China	8.9	10.4	19.3	BHP GROUP LTD
India	7.9	5.4	13.3	RIO TINTO LTD
Australia	8.1	4.3	12.4	MEDIATEK INC
Hong Kong	3.4	6.9	10.3	TENCENT HOLDINGS LTD
Korea	4.1	4.4	8.5	
Taiwan	7.5	0.3	7.8	Top 5 fixed income (%)
Other	8.0	-1.8	6.2	Holding name
Singapore	3.6	1.5	5.1	
Indonesia	1.0	3.9	4.9	
Japan	1.5	2.3	3.8	
Thailand	0.7	1.4	2.1	ÇÌWÓD
Global ex Asia Allocation	0.0	0.0	5.3	ÞÓUUÞÁŠOZÓÁOÞÙWÜOÐÐÔÓÁÔUÁ ÌEÍ ÁFHEÙÒÚEÐEÍ HÁ
Cash & Cash Equivalents	0.0	0.0	0.9	
Total	54.8	38.9	100.0	ÔUTTUÞY Ò CHŠVP Á Ó CHÐ SÁU ØÁCH NÙ VÜ CHŠOCTÁ. VGÁ TÈ HI ÁFHÉT CHÜ ÉGEHI Á Ü ^* ÉÜ ÁQU WÓ D
				- 3

Source: Schroders. Top holdings and asset allocation are at fund level. For illustrative purposes only and does not constitute to any recommendations to invest in the above-mentioned security/sector/country. The total holding of 100% can be derived by adding Equities, Fixed Income, Global Ex Asia Allocation along with Cash & Cash Equivalents. The "Others" asset type may include equity and fixed income futures, if held by the fund.

Top 5 equity (%)

Contact information

Schroder Investment Management (Singapore) Ltd 138 Market Street #23-01 Capitagreen Singapore 048946 Tel: +65 6534 4288 Fax: +65 6536 6626

For your security, all telephone calls are recorded Schroders Reg No 199201080H

Source and ratings information

Source of all performance data, unless otherwise stated: Morningstar, bid to bid, net income reinvested, net of fees.

A Distribution GBP Hedged | Data as at 30.04.2024

Important information

This advertisement or publication has not been reviewed by the Monetary Authority of Singapore.

The information contained herein is provided for information purposes only and does not constitute an offer to sell or the solicitation of an offer to buy units/shares in the Fund. No representations or warranties are given as to the reliability, accuracy and completeness of the information. The information contained herein is subject to change without notice. As a result, you should check the accuracy of such information before relying on it. Schroders (and its officers or employees) accepts no liability for any damage or loss, including loss of profit, whether direct, indirect or consequential in respect of the use or reliance of any information contained herein and whether arising as a result of Schroders' negligence or otherwise.

Nothing herein constitutes investment advice or recommendation in respect of the purchase of or switching of units in the Fund. The information herein was prepared without regard to the specific objectives, financial situation or needs of any particular person who may receive it. The information contained herein should not be relied upon when making investment decisions. You should seek independent financial, legal or tax advice before making any investment decisions. A copy of the prospectus or offering document is available and may be obtained from Schroder Investment Management (Singapore) Ltd and its appointed distributors. Investors should read the prospectus/offering document before deciding to invest. The value of units/shares and the income from them may fall as well as rise. Past performance figures, and any economic and market trends or forecast, are not necessarily indicative of future performance of the Fund. An investment in the Fund is subject to investment risks, including the possible loss of the principal amount invested. Units/shares in the Fund are not obligations of, deposits in, or guaranteed by, Schroders or any of its affiliates.

In case of discrepancy between the English and Chinese versions, the English version shall prevail.

Third party data is owned or licensed by the data provider and may not be reproduced or extracted and used for any other purpose without the data provider's consent. Third party data is provided without any warranties of any kind. The data provider and issuer of the document shall have no liability in connection with the third party data. The Prospectus and/or www.Schroders.com contains additional disclaimers which apply to the third party data.

With effect from 3 March 2022, the Manager's order execution and placement policy may be accessed on the Manager's website.