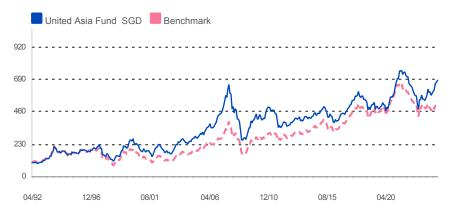


United Asia Fund

Investment Objective

To achieve long term capital growth mainly through investing in the securities of corporations in, or corporations listed or traded on stock exchanges in, or corporations which derive a significant proportion of their revenue or profits from or have a significant proportion of their assets in, Asia (excluding Japan).

Fund Performance Since Inception in Base Currency



Fund performance is calculated on a NAV to NAV basis.

Benchmark: Apr 92 – Dec 11: MSCI AC FE ex Japan; Jan 12 to present: MSCI AC Asia ex Japan

| Performance By Share Class | Cumulative Performance (%) | | | | Annualised Performance (%) | | | |
|-------------------------------|----------------------------|-------|-------|-------|----------------------------|------|------|-----------------|
| | 1M | 3M | 6M | 1Y | 3Y | 5Y | 10Y | Since Incept |
| SGD | | | | | | | | |
| Fund NAV to NAV | 2.15 | 10.32 | 18.33 | 26.12 | -3.04 | 5.30 | 5.08 | 6.19 |
| Fund (Charges applied^) | -2.96 | 4.80 | 12.41 | 19.81 | -4.68 | 4.22 | 4.55 | 6.02 |
| Benchmark | 2.31 | 11.88 | 14.22 | 9.90 | -6.44 | 1.85 | 5.10 | 5.38 |
| | | | | | | | | |

Source: Morningstar. Performance as at 30 April 2024, SGD basis, with dividends and distributions reinvested, if any. Performance figures for 1 month till 1 year show the % change, while performance figures above 1 year show the average annual compounded returns. Since inception performance under 1 year is not annualised.

^Includes the effect of the current subscription fee that is charged, which an investor might or might not pay.

Fund Information

Fund Size SGD 87.21 mil

Base Currency

Fund Ratings



as of 30 April 2024

Contact Details

UOB Asset Management Ltd 80 Raffles Place #03-00 UOB Plaza 2 Singapore 048624

Hotline

1800 22 22 228(8am to 8pm daily, Singapore time)

Email

uobam@UOBGroup.com

Website

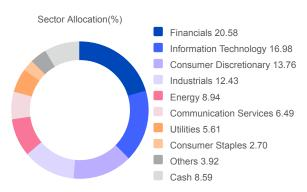
uobam.com.sg

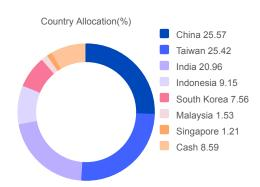


May 2024 UOB Asset Management

United Asia Fund

Portfolio Characteristics





Top 10 Holdings(%)

| ASIA VITAL COMPONENTS CO LTD | 3.33 | COFCO SUGAR HOLDING CO LTD | 2.70 |
|-------------------------------|------|--------------------------------|------|
| TAIWAN UNION TECHNOLOGY CORP | 3.05 | CHICONY ELECTRONICS CO LTD | 2.68 |
| BHARAT PETROLEUM CORP LTD | 3.04 | TIAN DI SCIENCE & TECHNOLOGY C | 2.66 |
| RADIANT OPTO-ELECTRONICS CORP | 2.98 | TONGCHENG TRAVEL HOLDINGS LTD | 2.64 |
| HISENSE HOME APPLIANCES GROUP | 2.74 | SK TELECOM CO LTD | 2.51 |

Share Class Details

| Share Class | NAV Price | Bloomberg Ticker | ISIN Cod | e Inception Date | Subscription mode | |
|-------------|----------------------------|---------------------|--------------------|------------------------|--------------------------|--|
| SGD | SGD 2.854# | UOBUAFI SP | SG9999001 | 051 Apr 92 | Cash, SRS | |
| Share Class | Min. initial investment | | bsequent stment | Subscription fee(%) | Annual management fee(%) | |
| SGD | SGD 1,000 | SG | D 500 | 5 | 1.25 | |

#The fund had a 2-for-1 unit split on 8th Apr 04.

May 2024 UOB Asset Management

United Asia Fund

Important Notice & Disclaimers

Investors should consider carefully whether to subscribe for units in the base currency of the Fund or for units in various classes which are denominated in their respective currencies. The difference in the performances of the Fund in various currencies, if applicable, is a reflection of fluctuating exchange rates during the relevant period.

A prospectus for the fund(s) (the "Fund(s)") may be obtained from the Manager or any of its appointed distributors. Investors should read the prospectus before deciding whether to subscribe for or purchase units in the Fund(s) ("Units"). All applications for Units must be made on application forms accompanying the prospectus or otherwise as described in the prospectus. Past performance of the Fund(s) or the Manager and any prediction, projection or forecast on the economy or markets are not necessarily indicative of the future or likely performance of the Fund(s) or the Manager. Any extraordinary performance may be due to exceptional circumstances which may not be sustainable. The value of Units and any income from the Fund(s) may fall as well as rise. The above information is strictly for general information only and must not be construed as an offer or solicitation to deal in Units, nor a recommendation to invest in any company mentioned herein. Investments in unit trusts are not obligations of, deposits in, or guaranteed or insured by UOB, UOBAM, or any affiliates or distributors. The Fund may use or invest in financial derivative instruments and you should be aware of the risks associated with investments in financial derivative instruments which are described in the Fund's prospectus. An investment in unit trusts is subject to investment risks and foreign exchange risks, including the possible loss of the principal amount invested. Investors may wish to seek advice from a financial adviser before making a commitment to invest in Units. In the event an investor chooses not to seek advice from a financial adviser, the investor should consider carefully whether the Fund(s) is/are suitable for him.

MSCI Data are exclusive property of MSCI. MSCI Data are provided "as is", MSCI bears no liability for or in connection with MSCI Data. MSCI full disclaimer at msci.com/notice-and-disclaimer-for-reporting-licenses.

This advertisement has not been reviewed by the Monetary Authority of Singapore.

UOB Asset Management Ltd Company Reg No. 198600120Z