# PIMCO

## PIMCO Commodity Real Return Fund (SGD Hedged) **Key Facts E CLASS ACCUMULATION SHARES**

#### **Fund Description**

The investment objective of the Fund is to seek maximum total return consistent with prudent investment management.

The Commodity Real Return Fund is an actively managed portfolio that provides exposure to two sources of real return: Efficient exposure to a commodity index comprised of various sectors, including energy, industrial and precious metals, livestock and agriculture. This is primarily via commodity-linked derivative instruments, which are collateralized by a portfolio of low duration global inflation-linked government bonds.

This fund offers portfolio diversification, an inflation hedge, and combines the benefits of exposure to commodities as an asset class with the industryleading experience of PIMCO as an active manager of both commodities and inflation-linked bonds. The fund captures the total return of the index and seeks to enhance performance by exploiting structural inefficiencies in the commodity market.

The Fund may use or invest in financial derivatives.

This fund combines the benefits of exposure to commodities as an asset class with the industry-leading experience of PIMCO as an active manager of both commodities and inflation-linked bonds. The fund captures the total return of the index and seeks to enhance performance by exploiting structural inefficiencies in the commodity market.

### ABOUT THE BENCHMARK

Bloomberg Commodity Index Total Return (SGD Hedged) is an unmanaged index composed of futures contracts on a number of physical commodities. The index is designed to be a highly liquid and diversified benchmark for commodities as an asset class. The futures exposures of the benchmark are collateralized by US T-bills. It is not possible to invest directly in an unmanaged index.

Unless otherwise stated in the prospectus, the Fund is not managed against a particular benchmark or index, and any reference to a particular benchmark or index in this factsheet is made solely for risk or performance comparison purposes.

	Accumulation
Bloomberg Ticker	COCRREH
ISIN	IE000LKS5N98
Sedol	BL6C8P7
CUSIP	G7S11W641
Valoren	3820307
WKN	A3ET2B
Inception Date	17/12/2021
Distribution	-
Unified Management Fee	1.64% p.a.
Fund Type	UCITS
Portfolio Manager	Greg Sharenow, Andrew DeWitt, Lorenzo Pagani, Steve Rodosky
Total Net Assets	788.0 (USD in Millions)
Fund Base Currency	USD
Share Class Currency	SGD

#### MANAGER

PIMCO Global Advisors (Ireland) Limited

#### INVESTMENT ADVISOR

Pacific Investment Management Company LLC

For questions regarding the PIMCO Funds: Global Investors Series plc, please call +65 6826 7589.

Visit our website for a full menu of products and services at pimco.com.sg

#### PIMCO COMMODITY REAL RETURN FUND (SGD HEDGED)

# PIMCO

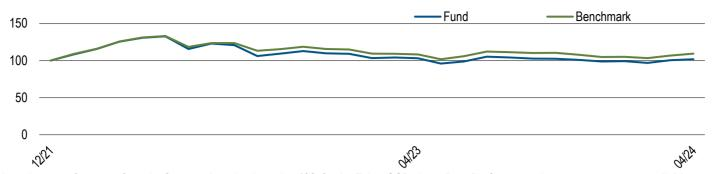


Chart shows performance from the first month-end, rebased to 100, for the E Acc SGD class. Past Performance is not a guarantee or reliable indicator of future results and no guarantee is being made that similar returns will be achieved in the future.

Performance (Net of Fees)	1 Mo.	3 Mos.	6 Mos.	1 Yr.	SI
E, Acc (%) <sup>1</sup>	1.35	2.64	-0.66	-1.32	2.04
Net of 5% Preliminary Charge <sup>2</sup>	-3.67	-2.51	-5.67	-6.26	-0.16
Benchmark (%)	2.58	4.13	-0.91	1.10	_

Past Performance is not a guarantee or reliable indicator of future results and no guarantee is being made that similar returns will be achieved in the future.

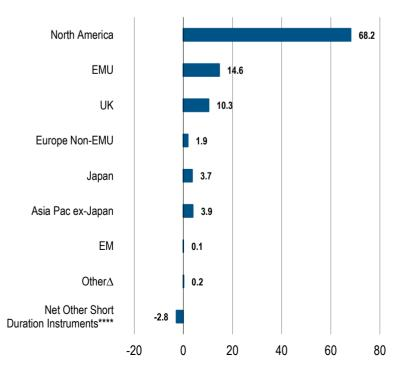
Calendar Year (Net of Fees)	2022	2023	YTD
E, Acc (%) <sup>1</sup>	9.59	-9.99	3.05
Net of 5% Preliminary Charge <sup>2</sup>	4.14	-14.53	-2.15
Benchmark (%)	15.56	-9.40	4.39

Past performance is not necessarily indicative of future performance. The benchmark is the Bloomberg Commodity Index Total Return (SGD Hedged) All periods longer than one year are annualised. SI is the performance since inception. <sup>1</sup> Performance shown is on a NAV-to-NAV basis in the denominated currency, excluding the preliminary charge and on the assumption that distributions are reinvested, as applicable. <sup>2</sup> Performance shown is on a NAV-to-NAV basis in the denominated currency, taking into account the preliminary charge and on the assumption that distributions are reinvested, as applicable. A preliminary charge of up to 5% may or may not be deducted from the subscription amount depending on the distributor from whom you had purchased shares, as such this may not represent actual performance returns. Investment returns denominated in non-local currency may be exposed to exchange rate fluctuations.

#### Top 10 Holdings (% Market Value)\*

FIN FUT US 10YR CBT 03/19/24	18.6
U S TREASURY INFLATE PROT BD	14.4
U S TREASURY INFLATE PROT BD	11.2
IRS EUR 3.00000 03/20/24-10Y LCH	7.2
U S TREASURY INFLATE PROT BD	5.8
RFR USD SOFR/4.60600 10/31/23-2Y LCH	5.7
RFRF USD SOFR/2.34000 11/21/23-5Y LCH	5.5
RFR USD SOFR/3.08500 02/13/24-10Y LCH	4.7
U S TREASURY INFLATE PROT BD	4.6
U S TREASURY INFLATE PROT BD	4.5
*Top 10 holdings as of 12/31/2023.	

#### **Regional Allocation (% Duration Weighted Exposure)**



#### pimco.com.sg Duration (in Years)

<1 yr

1-3 yrs

3-5 yrs

5-10 yrs

10-20 yrs

20+ yrs

0.0

0.6

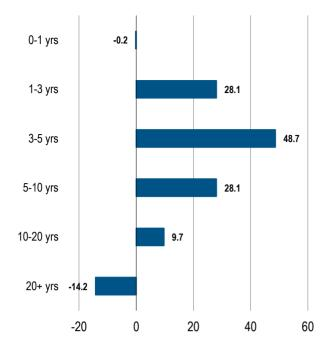
1.9

2.5

3

### Maturity (% Market Value)

# ΡΙΜΟΟ



Source: PIMCO

### Inflation-Linked Bond Exposure (% Duration Weighted

-2

-1.1

-0.7

-1

0

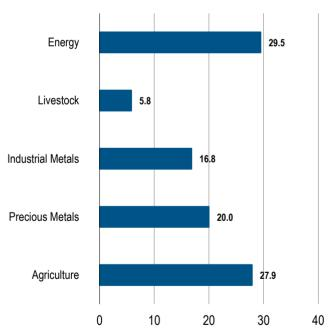
1

2

	 μυ	Sui	e,	

Inflation Linked Bonds	
United States	78
United Kingdom	5
Europe	19
Canada	0
Other	10
Non Inflation Linked Bonds	
United States	-10
United Kingdom	6
Europe	-4
Canada	0
Other	0
Net Other Short Duration Instruments	-3
Source: PIMCO	

### Market Value % may not equal 100 due to rounding.



Market Value % may not equal 100 due to rounding. Source: Bloomberg

### Commodity Exposure (% Market Value)

#### pimco.com.sa

# PIMCO

\*\*\*\*Net Other Short Duration Instruments includes securities and other instruments (except instruments tied to emerging markets by country of risk) with an effective duration less than one year and rated investment grade or higher or, if unrated, determined by PIMCO to be of comparable quality, commingled liquidity funds, uninvested cash, interest receivables, net unsettled trades, broker money, short duration derivatives and derivatives offsets. With respect to certain categories of short duration securities, the Adviser reserves the discretion to require a minimum credit rating higher than investment grade for inclusion in this category. Derivatives Offsets includes offsets associated with investments in futures, swaps and other derivatives. Such offsets may be taken at the notional value of the derivative position.

May include nominal and inflation-protected Treasuries, Treasury futures and options, agencies, FDIC-guaranteed and government-guaranteed corporate securities, and interest rate swaps

"Short duration emerging markets instruments includes an emerging market security or other instrument economically tied to an emerging market country by country of risk with an effective duration less than one year and rated investment grade or higher or if unrated, determined to be similar quality by PIMCO. Emerging Markets includes the value of short duration emerging markets instruments previously reported in another category. <sup>A</sup>Where permitted by the investment guidelines stated in the portfolios offering documents, "other" may include exposure to, convertibles, preferred, common stock, equity-related securities, and Yankee bonds. Source: PIMCO, index provider for benchmark data. Differences in the Fund's performance versus the index and related attribution information with respect to particular categories of securities or individual markets in the fund's performance versus the index and related attribution information with respect to particular categories of securities or individual

Differences in the Fund's performance versus the index and related attribution information with respect to particular categories of securities or individual positions may be attributable, in part, to differences in the pricing methodologies used by the Fund and the index. Except for performance, statistics and breakdowns shown are for the fund and are not specific to the share class. Dividend is not guaranteed. Past distributions are not necessarily indicative of future trends, which may be lower. A positive distribution yield does not imply a positive return. Data does not include special cash dividends. Distribution payments of the Fund may at its discretion pay dividends out of capital which may result in an immediate reduction of the Fund. In the case of Income II Shares, the Fund may at its discretion pay dividends out of capital as well as take into account the yield differential arising from share class currency hedging (which constitutes a distribution from capital). The management and other fees payable by the Income II Shares may also be charged to the capital of the Income II Shares, resulting in an increase in distributable income available for the payment of dividends and therefore, the Income II Shares may effectively pay dividends out of capital. This may result in an immediate reduction of the NAV per share. In the case refer to www.pimco.com.sg for more information on income statistics. Negative allocations may result from derivative positions and unsettled trades and does not imply the fund is short cash, is levered, or that the derivatives are not fully cash backed. Duration is the sensitivity of a fixed income security to a change in interest rates. The longer the duration of a fixed income security (DWE%) is the percentage weight of each sector's contribution to the overall duration of the fund. Morningstar ratings are shown for funds with 4 or 5 star ratings only. Other share classes ratings are either lower or unavailable. A rating is not a recommendation to buy, sell or hold a fund. Co

invested.

Invested. Investment involves risk including possible loss of the principal amount invested. Past performance is not a guarantee or a reliable indicator of future results and no guarantee is being made that similar returns will be achieved in the future. The value of shares of the Fund and the income accruing to them, if any, may fall or rise. Investment returns denominated in non-local currency may be exposed to exchange rate fluctuations. In an environment where interest rates may trend upward, rising rates will negatively impact most bond funds, and fixed income securities held by a fund are likely to decrease in value. Bond funds and individual bonds with a longer duration (a measure of the expected life of a security) tend to be more sensitive to changes in interest rates, usually making them more volatile than securities with shorter durations. Investors should consider the investment objectives, risks, charges and expenses carefully before investing. This and other information is contained in the Fund's Singapore Prospectus which is available and can be obtained from our website www.pimco.com.sg, a Fund distributor or the Singapore Representative. Prospective investors should read the Fund's Singapore Prospectus before deciding whether to subscribe for or purchase shares in any of the Funds. Investors may wish to seek advice from a financial adviser before making a commitment to invest and in the event you choose not to seek advice, you should consider whether the investment is suitable for you. PIMCO Funds: Global Investors Series plc has appointed PIMCO Asia Pte Ltd as the Singapore Representative. This advertisement or publication has not been reviewed by the Monetary Authority of Singapore. No part of this publication may be reproduced in any form, or referred to in any other publication, without express written permission. Unified management fee is a single fixed Management Fee out of which the fees of the Investment Advisers, the Administrator and Custodian shall be paid, and certain other expenses