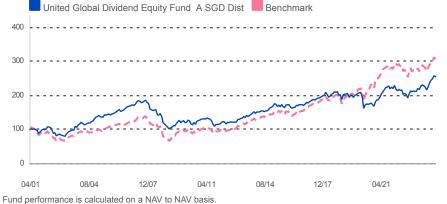
HUOB Asset Management

United Global Dividend Equity Fund

Investment Objective

The Fund seeks to offer investors a source of income and capital appreciation by investing in a globally diversified portfolio of equity securities of companies that offer attractive dividend yields, combined with sound operating fundamentals, and consistent earnings growth.

Fund Performance Since Inception in Base Currency



Benchmark: Since Inception - Jun 05 : FTSE World Series World EUR; Jul 05 – 2 May 2021 : MSCI AC World Index; 3 May 2021 – Present : MSCI ACWI High Dividend Yield Index

| | Cumulative Performance (%) | | | | Annualised Performance (%) | | | |
|----------------------------|----------------------------|-------|-------|-------|----------------------------|------|------|-----------------|
| Performance | 1M | 3M | 6M | 1Y | 3Y | 5Y | 10Y | Since Incept |
| A SGD Dist | | | | | | | | |
| Fund NAV to NAV | -1.12 | 4.24 | 18.11 | 15.66 | 6.75 | 4.39 | 5.32 | 4.14 |
| Fund (Charges applied^) | -6.07 | -0.97 | 12.21 | 9.88 | 4.94 | 3.33 | 4.78 | 3.91 |
| Benchmark | -1.68 | 4.12 | 13.12 | 9.84 | 3.64 | 8.55 | 8.63 | 4.98 |

Source: Morningstar. Performance as at 30 April 2024, SGD basis, with dividends and distributions reinvested, if any. Performance figures for 1 month till 1 year show the % change, while performance figures above 1 year show the average annual compounded returns. Since inception performance under 1 year is not annualised.

^Includes the effect of the current subscription fee that is charged, which an investor might or might not pay.

Fund Information

Fund Size SGD 5.19 mil Base Currency SGD

Fund Ratings



as of 30 April 2024

Contact Details

UOB Asset Management Ltd 80 Raffles Place #03-00 UOB Plaza 2 Singapore 048624

Hotline

1800 22 22 228(8am to 8pm daily, Singapore time)

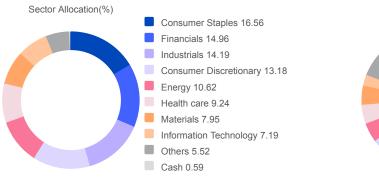
Email uobam@UOBGroup.com

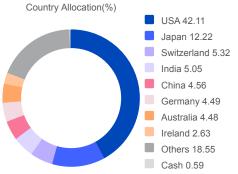
Website uobam.com.sg



United Global Dividend Equity Fund

Portfolio Characteristics





Top 10 Holdings(%)

| EXXON MOBIL CORP | 3.76 | NIPPON YUSEN KK | 2.68 |
|--------------------------------|------|-------------------------------|------|
| MERCK & CO INC | 3.53 | MITSUI OSK LINES LTD | 2.67 |
| COLGATE-PALMOLIVE CO | 3.08 | T ROWE PRICE GROUP INC | 2.61 |
| COSCO SHIPPING HOLDINGS CO LTD | 2.78 | KIMBERLY-CLARK CORP | 2.59 |
| JAPAN TOBACCO INC | 2.69 | INDUSTRIA DE DISENO TEXTIL SA | 2.52 |

Share Class Details

| Share Class | NAV Price | Bloomberg Ticker | ISIN Cod | le Inception Date | Subscription mode | |
|-------------|----------------------------|---------------------|----------------------|------------------------|-----------------------------|--|
| A SGD Dist | SGD 1.671 | OPTSURE SP | SG9999001 | 440 Apr 01 | Cash, SRS | |
| Share Class | Min. initial investment | | ubsequent estment | Subscription fee(%) | Annual management fee(%) | |
| A SGD Dist | SGD 1,000 | SGD 1,000 SG | | 5 | 1.50 | |

Dividends

| Share Class | Expected Frequency | Last Distribution | Annualized Yield(%) | Ex-Div Date |
|-------------|--------------------|-------------------|---------------------|-------------|
| A SGD Dist | Semi-Annually | 0.01571000 | 1.85 | 02 Jan 24 |

United Global Dividend Equity Fund

Important Notice & Disclaimers

Investors should consider carefully whether to subscribe for units in the base currency of the Fund or for units in various classes which are denominated in their respective currencies. The difference in the performances of the Fund in various currencies, if applicable, is a reflection of fluctuating exchange rates during the relevant period.

A prospectus for the fund(s) (the "Fund(s)") may be obtained from the Manager or any of its appointed distributors. Investors should read the prospectus before deciding whether to subscribe for or purchase units in the Fund(s) ("Units"). All applications for Units must be made on application forms accompanying the prospectus or otherwise as described in the prospectus. **Past performance of the Fund(s) or the Manager and any prediction, projection or forecast on the economy or markets are not necessarily indicative of the future or likely performance of the Fund(s) or the Manager.** Any extraordinary performance may be due to exceptional circumstances which may not be sustainable. The value of Units and any income from the Fund(s) may fall as well as rise. The above information is strictly for general information only and must not be construed as an offer or solicitation to deal in Units, nor a recommendation to invest in any company mentioned herein. Investments in unit trusts are not obligations of, deposits in, or guaranteed or insured by UOB, UOBAM, or any affiliates or distributors. The Fund may use or invest in financial derivative instruments and you should be aware of the risks associated with investments in financial derivative instruments which are described in the Fund's prospectus. An investment in unit trusts is subject to investment risks and foreign exchange risks, including the possible loss of the principal amount invested. Investors may wish to seek advice from a financial adviser before making a commitment to invest in Units. In the event an investor chooses not to seek advice from a financial adviser before making a commitment to invest in Units. In the event an investor chooses not to seek advice from a financial adviser, the investor should consider carefully whether the Fund(s) is/are suitable for him.

MSCI Data are exclusive property of MSCI. MSCI Data are provided "as is", MSCI bears no liability for or in connection with MSCI Data. MSCI full disclaimer at msci.com/notice-and-disclaimer-for-reporting-licenses.

This advertisement has not been reviewed by the Monetary Authority of Singapore.

UOB Asset Management Ltd Company Reg No. 198600120Z